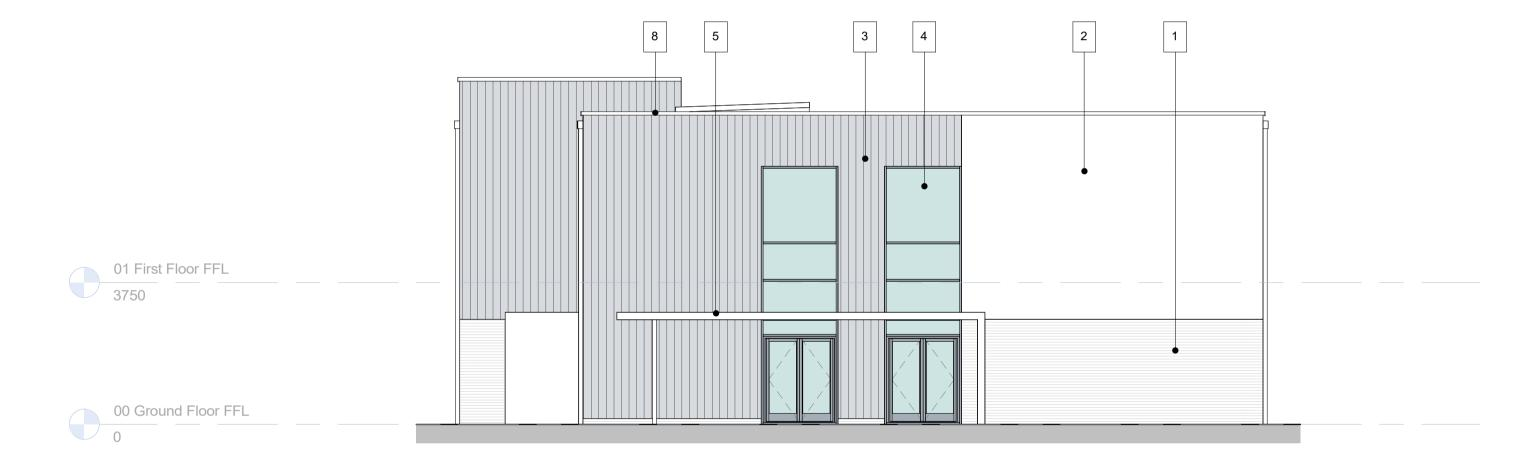


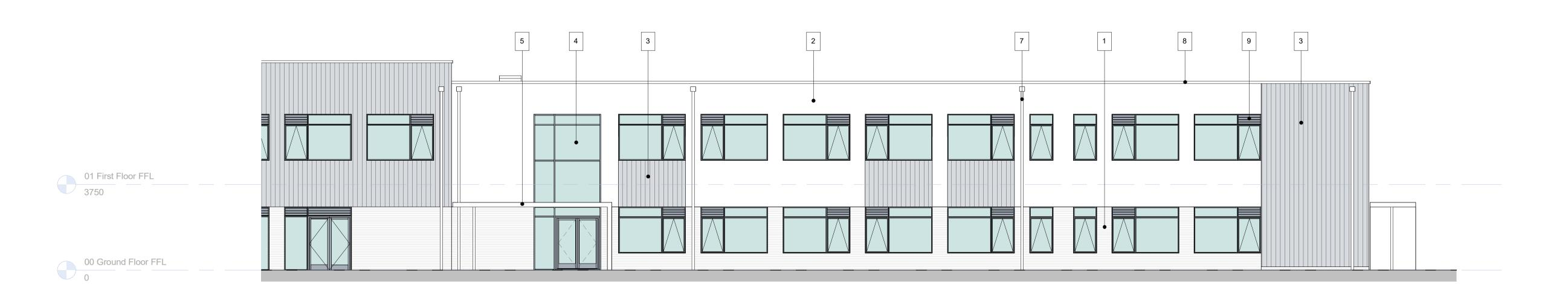
Block C - North East Elevation

1 : 100



Block C - South East Elevation


1 : 10

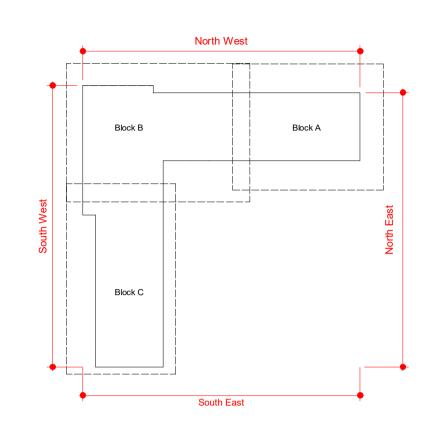


Block C - South West Elevation

1 : 100

This drawing is the copyright of HNW Architects Ltd No. 3589904
All dimensions must be verified on site prior to construction.
Do not scale this drawing except for Planning Application purposes.
Ordnance Survey Licence No. 100000220
Only PDF issues of this drawing are controlled. All other formats of this drawing (e.g. dwg Autocad or .rvt Revit files) are un-controlled and are used at your own risk.
This drawing must not be copied, transmitted or passed to a third party, without written consent





Material Key

- 1 Brickwork
- Render
- Aluminium Standing
 Seam Cladding
- 4 External Windows / Curtain Walling
- 5 Entrance Canopy
- 6 Classroom Canopy
- 7 Rain Water Pipe
- 8 Parapet Coping
- Louvre
- 10 School Signage

Note:
Indicative standing seam layout shown - please refer to proposed bay elevations for design intent.

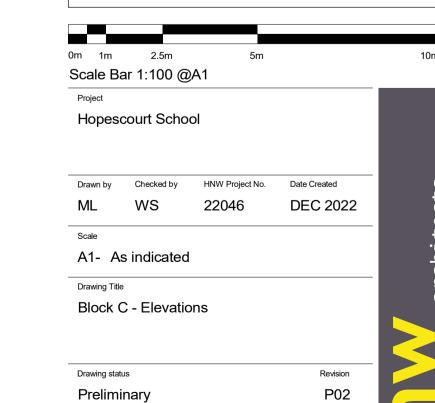
All external lighting and signage to be confirmed.

MEP layout to roof to be developed in Stage 4 with input from MEP consultant.

Type / finish / colour of all external materials to be confirmed.

Structural Engineer to advise regarding movement/deflection requirements to all external walls.

Fall restraint and collapsible edge protection to be developed in Stage 4.



Drawing Name

HCS-HNW-ZZ-ZZ-D-A-2305

This page is intentionally left blanl